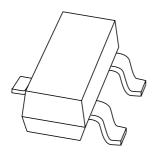
DISCRETE SEMICONDUCTORS

DATA SHEET



BCV27; BCV47 NPN Darlington transistors

Product specification Supersedes data of 1999 Apr 08 2004 Jan 13





Philips Semiconductors

NPN Darlington transistors

BCV27; **BCV47**

FEATURES

- Medium current (max. 500 mA)
- Low voltage (max. 60 V)
- High DC current gain (min. 20000).

APPLICATIONS

• Preamplifier input applications.

DESCRIPTION

NPN Darlington transistor in a SOT23 plastic package. PNP complements: BCV26 and BCV46.

MARKING

TYPE NUMBER	MARKING CODE ⁽¹⁾
BCV27	FF*
BCV47	FG*

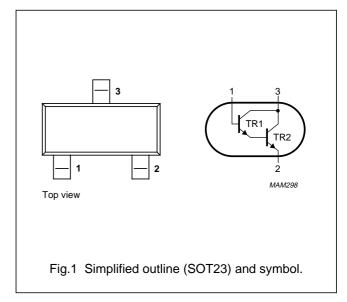
Note

* = p : Made in Hong Kong.
 * = t : Made in Malaysia.

* = W : Made in China.

PINNING

PIN	DESCRIPTION	
1	base	
2	emitter	
3	collector	



ORDERING INFORMATION

TYPE	PACKAGE				
NUMBER	NAME	VERSION			
BCV27	_	plastic surface mounted package; 3 leads	SOT23		
BCV47					

Philips Semiconductors Product specification

NPN Darlington transistors

BCV27; BCV47

LIMITING VALUES

In accordance with the Absolute Maximum Rating System (IEC 60134).

SYMBOL	PARAMETER	CONDITIONS	MIN.	MAX.	UNIT
V _{CBO}	collector-base voltage	open emitter			
	BCV27		_	40	V
	BCV47		_	80	V
V _{CES}	collector-emitter voltage	open base			
	BCV27		_	30	V
	BCV47		_	60	V
V _{EBO}	emitter-base voltage	open collector	_	10	V
I _C	collector current (DC)		_	500	mA
I _{CM}	peak collector current		_	800	mA
I _B	base current		_	100	mA
P _{tot}	total power dissipation	T _{amb} ≤ 25 °C; note 1	_	250	mW
T _{stg}	storage temperature		-65	+150	°C
Tj	junction temperature		_	150	°C
T _{amb}	operating ambient temperature		-65	+150	°C

Note

THERMAL CHARACTERISTICS

SYMBOL	PARAMETER	CONDITIONS	VALUE	UNIT
R _{th(j-a)}	thermal resistance from junction to ambient	note 1	500	K/W

Note

1. Transistor mounted on an FR4 printed-circuit board.

^{1.} Transistor mounted on an FR4 printed-circuit board.

Philips Semiconductors Product specification

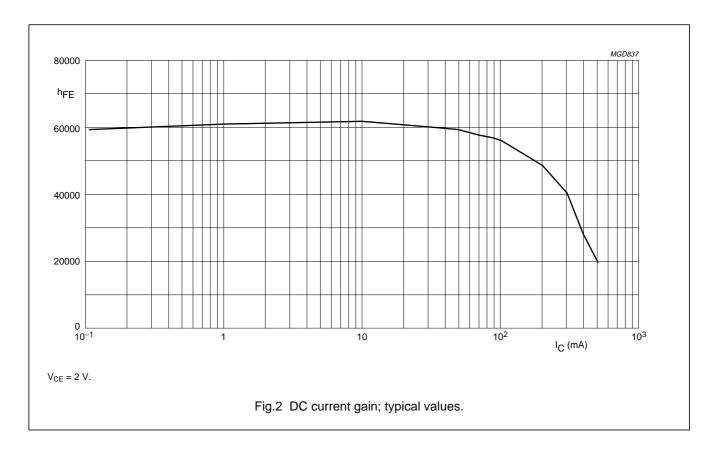
NPN Darlington transistors

BCV27; BCV47

CHARACTERISTICS

 T_{amb} = 25 °C unless otherwise specified.

SYMBOL	PARAMETER	CONDITIONS	MIN.	TYP.	MAX.	UNIT
I _{CBO}	collector cut-off current					
	BCV27	I _E = 0; V _{CBO} = 30 V	-	_	100	nA
	BCV47	I _E = 0; V _{CBO} = 60 V	-	_	100	nA
I _{EBO}	emitter cut-off current	I _E = 0; V _{EB} = 10 V	_	_	100	nA
h _{FE}	DC current gain	V _{CE} = 5 V; (see Fig.2)				
	BCV27	I _C = 1 mA	4 000	_	_	
		I _C = 10 mA	10000	_	_	
		I _C = 100 mA	20000	_	_	
	DC current gain	V _{CE} = 5 V; (see Fig.2)				
	BCV47	I _C = 1 mA	2000	_	_	
		I _C = 10 mA	4 000	_	_	
		I _C = 100 mA	10000	_	_	
V _{CEsat}	collector-emitter saturation voltage	I _C = 100 mA; I _B = 0.1 mA	_	_	1	V
V _{BEsat}	base-emitter saturation voltage	I _C = 100 mA; I _B = 0.1 mA	_	_	1.5	٧
V _{BEon}	base-emitter on-state voltage	I _C = 10 mA; V _{CE} = 5 V	_	_	1.4	٧
f _T	transition frequency	$I_C = 30 \text{ mA}; V_{CE} = 5 \text{ V}; f = 100 \text{ MHz}$	_	220	_	MHz



Philips Semiconductors Product specification

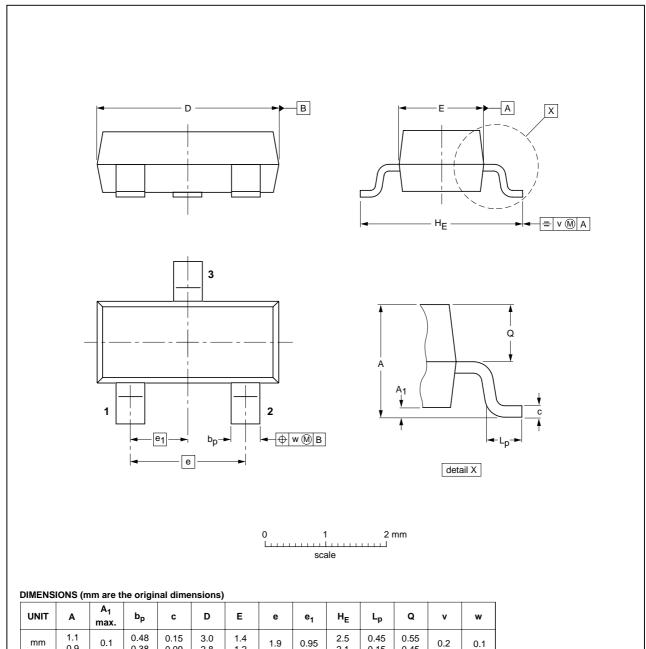
NPN Darlington transistors

BCV27; BCV47

PACKAGE OUTLINE

Plastic surface mounted package; 3 leads

SOT23



OUTLINE	REFERENCES			EUROPEAN	ISSUE DATE	
VERSION	IEC	JEDEC	EIAJ		PROJECTION ISSUE DA	
SOT23		TO-236AB				-97-02-28 99-09-13

2004 Jan 13 5

0.9

Philips Semiconductors Product specification

NPN Darlington transistors

BCV27; BCV47

DATA SHEET STATUS

LEVEL	DATA SHEET STATUS ⁽¹⁾	PRODUCT STATUS(2)(3)	DEFINITION
I	Objective data	Development	This data sheet contains data from the objective specification for product development. Philips Semiconductors reserves the right to change the specification in any manner without notice.
II	Preliminary data	Qualification	This data sheet contains data from the preliminary specification. Supplementary data will be published at a later date. Philips Semiconductors reserves the right to change the specification without notice, in order to improve the design and supply the best possible product.
III	Product data	Production	This data sheet contains data from the product specification. Philips Semiconductors reserves the right to make changes at any time in order to improve the design, manufacturing and supply. Relevant changes will be communicated via a Customer Product/Process Change Notification (CPCN).

Notes

- 1. Please consult the most recently issued data sheet before initiating or completing a design.
- 2. The product status of the device(s) described in this data sheet may have changed since this data sheet was published. The latest information is available on the Internet at URL http://www.semiconductors.philips.com.
- 3. For data sheets describing multiple type numbers, the highest-level product status determines the data sheet status.

DEFINITIONS

Short-form specification — The data in a short-form specification is extracted from a full data sheet with the same type number and title. For detailed information see the relevant data sheet or data handbook.

Limiting values definition — Limiting values given are in accordance with the Absolute Maximum Rating System (IEC 60134). Stress above one or more of the limiting values may cause permanent damage to the device. These are stress ratings only and operation of the device at these or at any other conditions above those given in the Characteristics sections of the specification is not implied. Exposure to limiting values for extended periods may affect device reliability.

Application information — Applications that are described herein for any of these products are for illustrative purposes only. Philips Semiconductors make no representation or warranty that such applications will be suitable for the specified use without further testing or modification.

DISCLAIMERS

Life support applications — These products are not designed for use in life support appliances, devices, or systems where malfunction of these products can reasonably be expected to result in personal injury. Philips Semiconductors customers using or selling these products for use in such applications do so at their own risk and agree to fully indemnify Philips Semiconductors for any damages resulting from such application.

Right to make changes — Philips Semiconductors reserves the right to make changes in the products - including circuits, standard cells, and/or software - described or contained herein in order to improve design and/or performance. When the product is in full production (status 'Production'), relevant changes will be communicated via a Customer Product/Process Change Notification (CPCN). Philips Semiconductors assumes no responsibility or liability for the use of any of these products, conveys no licence or title under any patent, copyright, or mask work right to these products, and makes no representations or warranties that these products are free from patent, copyright, or mask work right infringement, unless otherwise specified.

Philips Semiconductors – a worldwide company

Contact information

For additional information please visit http://www.semiconductors.philips.com. Fax: +31 40 27 24825 For sales offices addresses send e-mail to: sales.addresses@www.semiconductors.philips.com.

© Koninklijke Philips Electronics N.V. 2004

SCA76

All rights are reserved. Reproduction in whole or in part is prohibited without the prior written consent of the copyright owner.

The information presented in this document does not form part of any quotation or contract, is believed to be accurate and reliable and may be changed without notice. No liability will be accepted by the publisher for any consequence of its use. Publication thereof does not convey nor imply any license under patent- or other industrial or intellectual property rights.

Printed in The Netherlands

R75/05/pp7

Date of release: 2004 Jan 13

Document order number: 9397 750 12402

Let's make things better.





