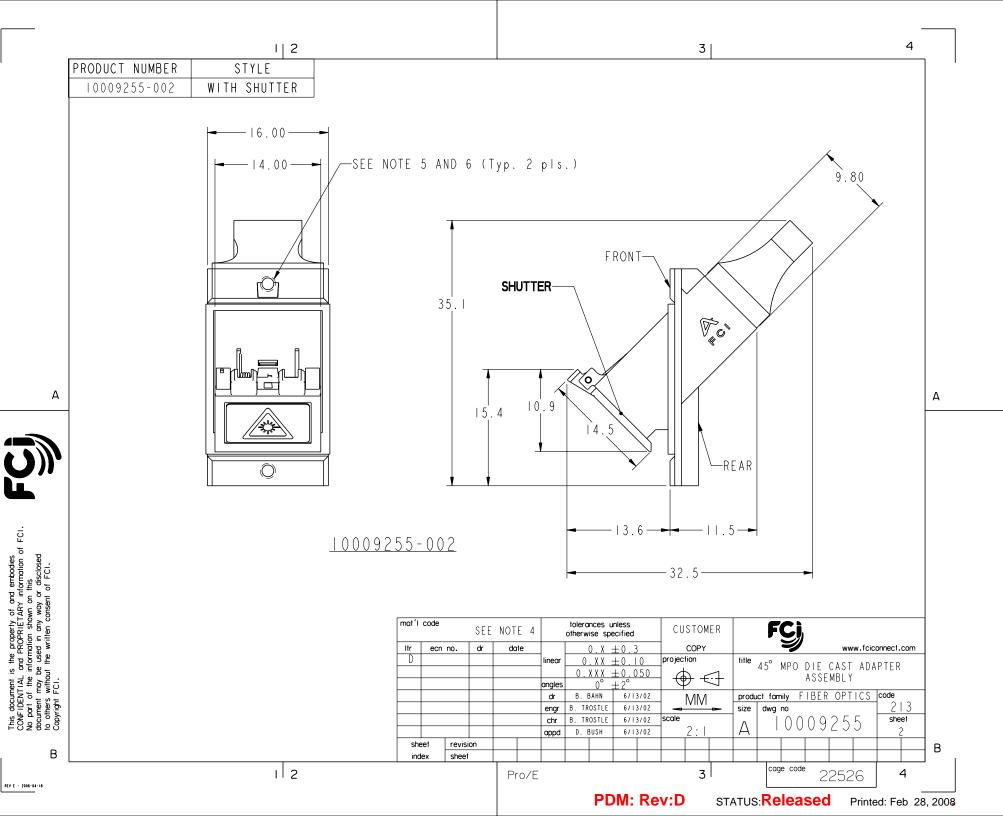


Printed: Feb 28, 2008

REV E - 2006-04-18



Pro/E

PDM: Rev:D

22526

STATUS: Released

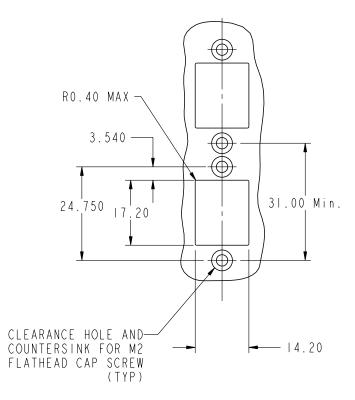
4

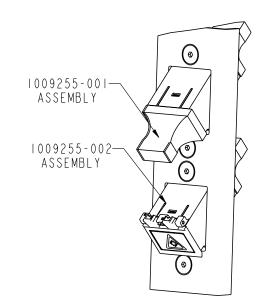
Printed: Feb 28, 2008

REV E - 2006-04-18

Α

PRODUCT NUMBER	STYLE
10009255-001	NO SHUTTER
10009255-002	WITH SHUTTER





А



ant is the property of and embodies IAL and PROPRIETARY information of FCI. the information shown on this op be used in any way or disclosed in the written consent of FCI.

PANEL CUTOUT REFERENCE

mat'l code			SEE NOTE 4			tolerances unless otherwise specified					CU	STOM	ER		F	<u>Cj</u>					
Itr	ecn	no.	dr	do	ite		0.X ±0.3			COPY					Y		ww	w.fcic	onnect.	.com	
D						linear	0.XX ±0.10		0	projection		title	45°	MPO	DIE	CAST					
						0.XXX ±0.050							43		ASSE		YE LE IV				
					angles	0° ±2°							AJJL	MULI							
						dr	B. BAHN		6/1	3/02	MM			produ	ict fan	nily F	IBER	OPT	ICS	code	
						engr	B. TROSTLE 6/13		3/02	-		-	size	dwg					2	13	
						chr	B. TR	OSTLE	6/13/02		scale					$\cap \cap$	19	25	5	she	et
					арр		D. BUSH		6/13/02		2:1			A	10009255				J	4	
she	sheet revis		ion																		
ind	index shee		et																		
				Pi	o/E							3			cag	je code	, 2	252	26		4

REV E - 2006-04-18

В

PDM: Rev:D

STATUS: Released

Printed: Feb 28, 2008

В

1 2

PRODUCT NUMBER	STYLE
10009255-001	NO SHUTTER
10009255-002	WITH SHUTTER

NOTES:

- I. SEE SHEET 3 FOR EMI GASKET, SEE SHEET 4 FOR PANEL CUTOUT.
- 2. PARTS SHOWN ASSEMBLED FOR REFERENCE ONLY.
- 3. THICKNESS OF CUSTOMER SUPPLIED PANEL TO BE 1.2mm ± 0 .10.
- 4. MATERIAL AND PLATING: ADAPTER - ZINC DIE CAST PLATING - BRIGHT NICKEL GASKET - CONDUCTIVE ELASTOMER, UL94 V-0 SHUTTER - POLYCARBONATE, UL94 V-0
- REQUIRED MOUNTING HARDWARE: M2 X 4mm FLATHEAD CAP SCREW (QTY 2)
- RECOMMENDED SCREW TORQUE SETTING: 24ozf-in (NOT TO EXCEED 32ozf-in)
- 7. LF INDICATES PART NUMBER IS LEAD FREE. LEAD FREE PART NUMBERS MEET EUROPEAN UNION DIRECTIVES AND OTHER COUNTRY REGULATIONS AS DESCRIBED IN GS-22-008.
- 8. PACKAGE ACCORDING TO GS-14-920 FOR LEAD FREE LABELING SPECIFICATIONS REQUIREMENTS.
- 9. THIS PRODUCT IS NOT INTENDED TO BE EXPOSED TO MANUFACTURING SOLDER PROCESSES.

mat'l code SEE N					E 4		tolerances unless otherwise specified				CUSTOMER				F	Sj					
Itr	ecn	no.	dr	da	te		0.X ±0.3				COPY					=		ww	w.fcic	onnect.	com
D						linear	0.XX ±0.10				projection title			45° MPO DIE CAST ADAPTER							
							0.XXX ±0.050							ASSEMBLY					PIEK	ĽΝ	
						angles	ongles 0° :		±2°		I W Y		J				AJJL	MULI			
					dr	B. BAHN 6/13/02			MM			product family FIBER OPTICS					code				
				engr		B. TROSTLE		6/13/02		-		size dwg no					213				
					chr	B. TROSTLE 6/13			6/13/02		scale		1 ^	10009255				5	sheet		
						appd	D. BUSH		6/13/02		2:1			A	10003233				J	5	
she	sheet revi		ion																		
ind	index sh		sheet																		
				Pr	′о/Е							3			cag	e code	, 2	252	26	4	4

В

PDM: Rev:D

STATUS: Released

Printed: Feb 28, 2008

В

1 2

REV E - 2006-04-18

This document CONFIDENTIAL No part of the document may to others witho Copyright FCI.

Α

Α