9177 Series

Wire to Board IDC Connector





The 9177 Series from AVX offers customers the ability of connecting individual wires to a single row of contact using IDC technology.

Available as a single contact version or 2 and 3 way offers the user flexibility of placement on the PCB for single or multiple wires.

Application tooling for the 9177 comes in the form of flat rock plates for each of the sizes. The wires are inserted into the slots by the application tools cutting through the insulation and exposing the inner cores, which then form a homogenous joint with the

The molding is shaped to form a restraint to the wire insulation therefore adding to the strength of the joint. Supplied in tape and reel for easy pick and place. Suitable wire options are stranded wire between 14 and 20 AWG.

For wire diameters you do not see listed please consult the factory for recommendations.

APPLICATIONS

- Termination of any individual wires within the specified wire range to a PCB
- High power termination to 15 amps
- Voltage critical areas up to 650V

FEATURES AND BENEFITS

- Eliminates the need for hand soldering
- Connectors are end to end stackable for larger pin counts
- Uses stranded wire with no preparation
- Integrated cable restraint within the molding
- Offers a fit and forget termination by using IDC
- Tooling allows mass termination of each connector size

HOW TO ORDER 9177

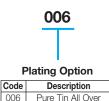
00



003



Code Accepted Wire Gauge Wire Insulation 001 14 AWG ø4.25 max 012 16 AWG ø3.50 max 18 AWG ø3.50 max 20 AWG 033 ø2.75 max





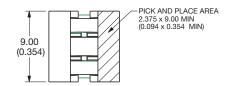


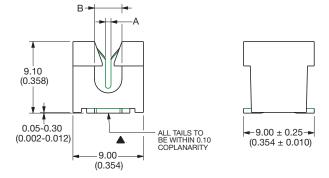
9177 Series

Wire to Board IDC Connector



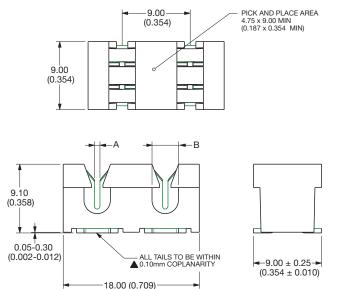
1 WAY IDC CONNECTOR



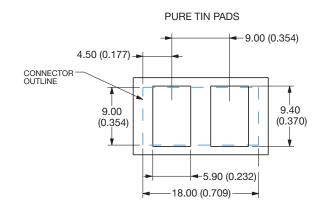


SMT PCB LAYOUT

2 WAY IDC CONNECTOR



SMT PCB LAYOUT

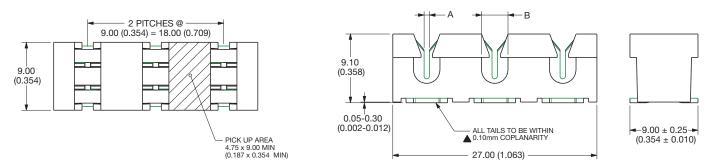


9177 Series

Wire to Board IDC Connector

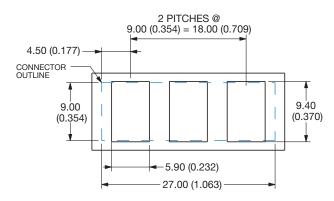


3 WAY IDC CONNECTOR

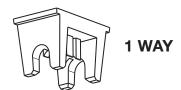


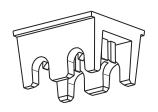
SMT PCB LAYOUT

PURE TIN PADS

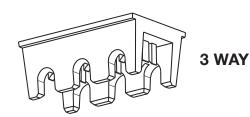


INSERTION TOOLING





2 WAY



No. of Ways	Max Insulation Dia.	Tool Part Number
1	Ø 4.25	06 9177 7016 01 001
	Ø 3.50	06 9177 7016 02 001
	Ø 2.75	06 9177 7016 03 001
2	Ø 4.25	06 9177 7016 01 002
	Ø 3.50	06 9177 7016 02 002
	Ø 2.75	06 9177 7016 03 002
3	Ø 4.25	06 9177 7016 01 003
	Ø 3.50	06 9177 7016 02 003
	Ø 2.75	06 9177 7016 03 003

