



Bulk Metal® Technology High Precision, Current Sensing, Power Surface Mount, Metal Strip Resistor with Resistance Value from $2 \text{ m}\Omega$, Rated Power up to 3 W and TCR to $0 \pm 15 \text{ ppm/°C}$

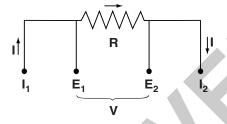




The CSM series of low value current sense resistors provides power and precision in a four terminal, surface mount configuration. Its all welded construction is made up of a Bulk Metal® resistive element with plated copper terminations.

Our application engineering department is available to advise and make recommendations.

For non-standard technical requirements and special applications, please contact us.



FEATURES

- Temperature coefficient: ± 15 ppm/°C max.
 (- 55 °C to + 125 °C, + 25 °C ref.) (see table 1)
- Pb-free Available

COMPLIANT

- Power rating: 1 to 3 W
- Tolerance: ± 0.1 %
- Resistance range: 2 m Ω to 200 m Ω
- Vishay Foil resistors are not restricted to standard values, we can supply specific "as required" values at no extra cost or delivery (e.g. $2.3456 \text{ m}\Omega \text{ vs. } 2 \text{ m}\Omega)$
- Short time overload: ± 0.1 % typical
- Thermal EMF: 3 μV/°C
- Maximum current: up to 38 A
- Surface mount configuration
- Four terminal (Kelvin) design: allows for precision accurate measurements
- Terminal finish: lead (Pb)-free, tin/lead alloy
- Prototype samples available from 72 h. For more information, please contact foil@vishay.com
- For better performance please contact us

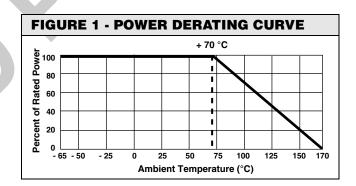
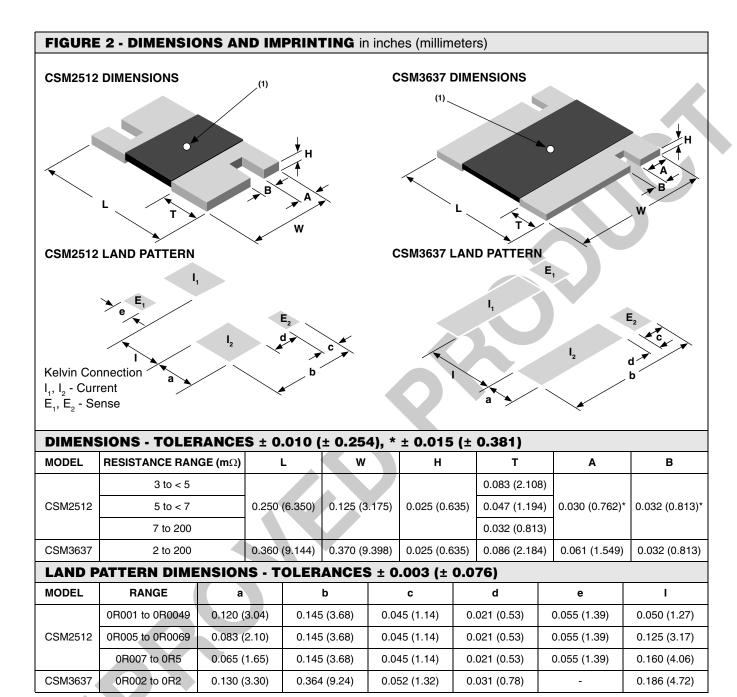


TABLE 1 - SPECIFICATIONS		
PARAMETER	CSM2512	CSM3637
Resistance Range	3 m Ω to 200 m Ω	2 m Ω to 200 m Ω
Power Rating at 70 °C	1 W	3 W (2 m Ω to 10 m Ω) 2 W (> 10 m Ω to 200 m Ω)
Maximum Current	18 A	38 A
Tightest Tolerance	± 0.1 %	
Temperature Coefficient Max. (- 55 °C to + 125 °C, + 25 °C Ref.)	± 15 ppm/°C	\pm 25 ppm/°C (2 mΩ to < 3 mΩ) \pm 15 ppm/°C (3 mΩ to 200 mΩ)
Operating Temperature Range	- 55 °C to + 125 °C, ref. + 25 °C	
Weight (maximum)	0.09 g	0.29 g

^{*} Pb containing terminations are not RoHS compliant, exemptions may apply

Vishay Foil Resistors





Note


(1) White dot indicates top side of part for mounting purposes.

Document Number: 63089 Revision: 13-Jan-09





Vishay Foil Resistors



Note

Document Number: 63089 Revision: 13-Jan-09

⁽¹⁾ For non-standard requests, please contact application engineering.



Vishay

Disclaimer

All product specifications and data are subject to change without notice.

Vishay Intertechnology, Inc., its affiliates, agents, and employees, and all persons acting on its or their behalf (collectively, "Vishay"), disclaim any and all liability for any errors, inaccuracies or incompleteness contained herein or in any other disclosure relating to any product.

Vishay disclaims any and all liability arising out of the use or application of any product described herein or of any information provided herein to the maximum extent permitted by law. The product specifications do not expand or otherwise modify Vishay's terms and conditions of purchase, including but not limited to the warranty expressed therein, which apply to these products.

No license, express or implied, by estoppel or otherwise, to any intellectual property rights is granted by this document or by any conduct of Vishay.

The products shown herein are not designed for use in medical, life-saving, or life-sustaining applications unless otherwise expressly indicated. Customers using or selling Vishay products not expressly indicated for use in such applications do so entirely at their own risk and agree to fully indemnify Vishay for any damages arising or resulting from such use or sale. Please contact authorized Vishay personnel to obtain written terms and conditions regarding products designed for such applications.

Product names and markings noted herein may be trademarks of their respective owners.

Revision: 18-Jul-08

Document Number: 91000 www.vishay.com